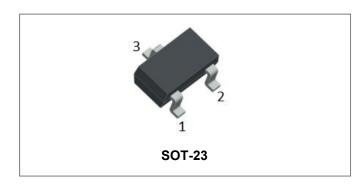


Technical Data Data Sheet N2097, Rev. B





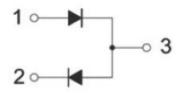
Z02W7.5VS Z02W8.2VS Z02W9.1VS ZENER DIODE



Features

- Constant Voltage control
- SOT23 Thin SMD package
- RoHS compliant / Green EMC
- This is a Halogen Free Device
- . All SMC parts are traceable to the wafer lot
- · Additional testing can be offered upon request

Schematic & Pin Configuration



Mechanical Characteristics

- Case: SOT-23, Molded Plastic
- Terminals: Plated leads Solderable per MIL-STD-750,
 - Method 2026
- Mounting Position: Any
- Weight: 0.008g
- Matte Tin (Sn) Lead finish

Maximum Ratings@T_A=25°C unless otherwise specified

Parameter	Symbol	Value	Units
Power Dissipation	P _(AV)	200	mW
Maximum Forward Voltage @ IF=10mA (Pin1 to Pin3, Pin2 to Pin3)	V _F	0.9	V
Typical Thermal Resistance, Junction to Ambient	R _{θJA}	357	°C/W
Operating Junction and Storage Temperature Range	T _J ,T _{STG}	-55 to 150	°C

Electrical Characteristics @TA=25°C unless otherwise specified

			Zener voltage		Zener Impedence			Leakage Current		
						Max.	Max.		May In	@ V-
Device	Marking Code	VZ*1 (Pin1 to Pin3, Pin2 to Pin3)		@ I _{ZT}	Z _{ZT} @ I _{ZT} Z _{ZK} @ I _{ZI} (Pin1 to Pin3, (Pin1 to Pi Pin2 to Pin3) Pin2 to Pin		@ I _{ZK}	Max. I _R @ V _R (Pin1 to Pin3, Pin2 to Pin3)		
		Nom(V)	Min(V)	Max(V)	mA	Ω	Ω	mA	uA	V
Z02W7.5VS	7.5	7.5	7.23	7.66	5	23	80	1	0.5	6
Z02W8.2VS	8.2	8.2	7.96	8.43	5	20	80	1	0.5	6.5
Z02W9.1VS	9.1	9.1	8.80	9.30	5	18	100	1	0.5	7

1. Pulse width =10 ms

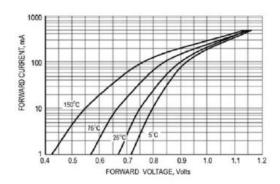
- China Germany Korea Singapore United States
 - http://www.smc-diodes.com sales@ smc-diodes.com •



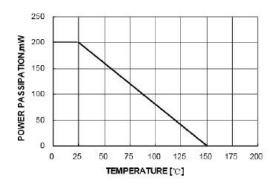
Technical Data Data Sheet N2097, Rev. B



Ratings and Characteristics Curves



TYPICAL FORWARD VOLTAGE




POWER DISSIPATION VS AMBIENT TEMP

Ordering Information

Device	Package	Shipping
Z02W7.5VS Z02W8.2VS	SOT-23	3000pcs / reel
702W9.1VS		·

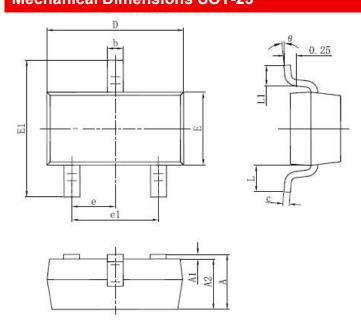
For information on tape and reel specifications, including part orientation and tape sizes, please refer to our tape and reel packaging specification.

Marking Diagram



XXX = Marking Code

Mechanical Dimensions SOT-23



OVMDOL	Millim	neters	Inches		
SYMBOL	MIN.	MAX.	MIN.	MAX.	
А	0.890	1.150	0.035	0.045	
A1	0.000	0.100	0.000	0.004	
A2	0.900	1.050	0.035	0.041	
b	0.300	0.500	0.012	0.020	
С	0.076	0.170	0.003	0.007	
D	2.650	3.050	0.104	0.120	
E	1.190	1.400	0.047	0.055	
E1	2.100	2.550	0.083	0.100	
е	0.950	TYP.	0.037 TYP.		
e1	1.780	2.050	0.070	0.081	
L	0.550	REF.	0.022 REF.		
L1	0.300	0.500	0.012	0.020	
θ	0°	8°	0°	8°	

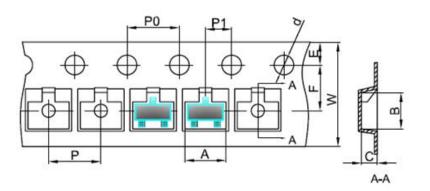
- China Germany Korea Singapore United States
 - http://www.smc-diodes.com sales@ smc-diodes.com •



Technical Data Data Sheet N2097, Rev. B RoHS



Carrier Tape Specification SOT-23



SYMBOL	Millimeters			
STWIBOL	Min.	Max.		
Α	3.05	3.25		
В	2.67	2.87		
С	1.12	1.32		
d	1.40	1.60		
E	1.65	1.85		
F	3.40	3.60		
P	3.90	4.10		
P0	3.90	4.10		
P1	1.90	2.10		
W	7.90	8.30		

DISCLAIMER:

- 1- The information given herein, including the specifications and dimensions, is subject to change without prior notice to improve product characteristics. Before ordering, purchasers are advised to contact the SMC Diode Solutions sales department for the latest version of the datasheet(s).
- 2- In cases where extremely high reliability is required (such as use in nuclear power control, aerospace and aviation, traffic equipment, medical equipment, and safety equipment), safety should be ensured by using semiconductor devices that feature assured safety or by means of users' fail-safe precautions or other arrangement.
- 3- In no event shall SMC Diode Solutions be liable for any damages that may result from an accident or any other cause during operation of the user's units according to the datasheet(s). SMC Diode Solution assumes no responsibility for any intellectual property claims or any other problems that may result from applications of information, products or circuits described in the datasheets.
- 4- In no event shall SMC Diode Solutions be liable for any failure in a semiconductor device or any secondary damage resulting from use at a value exceeding the absolute maximum rating.
- 5- No license is granted by the datasheet(s) under any patents or other rights of any third party or SMC Diode Solutions.
- 6- The datasheet(s) may not be reproduced or duplicated, in any form, in whole or part, without the expressed written permission of SMC Diode Solutions.
- 7- The products (technologies) described in the datasheet(s) are not to be provided to any party whose purpose in their application will hinder maintenance of international peace and safety nor are they to be applied to that purpose by their direct purchasers or any third party. When exporting these products (technologies), the necessary procedures are to be taken in accordance with related laws and regulations..